#### CS61B Lecture #33

#### Today:

- Pseudo-random Numbers (Chapter 11)
- What use are random sequences?
- What are "random sequences"?
- Pseudo-random sequences.
- How to get one.
- Relevant Java library classes and methods.
- Random permutations.

### Why Random Sequences?

- Choose statistical samples
- Simulations
- Random algorithms
- Cryptography:
  - Choosing random keys
  - Generating streams of random bits (e.g., SSL xor's your data with a regeneratable, pseudo-random bit stream that only you and the recipient can generate).
- And, of course, games

# What Is a "Random Sequence"?

- How about: "a sequence where all numbers occur with equal frequency"?
  - Like 1, 2, 3, 4, ...?
- Well then, how about: "an unpredictable sequence where all numbers occur with equal frequency?"
  - Like 0, 0, 0, 1, 1, 2, 2, 2, 2, 2, 3, 4, 4, 0, 1, 1, 1, ...?
- Besides, what is wrong with 0, 0, 0, 0, ... anyway? Can't that occur by random selection?

### Pseudo-Random Sequences

- Even if definable, a "truly" random sequence is difficult for a computer (or human) to produce.
- For most purposes, need only a sequence that satisfies certain statistical properties, even if deterministic.
- Sometimes (e.g., cryptography) need sequence that is hard or impractical to predict.
- Pseudo-random sequence: deterministic sequence that passes some given set of statistical tests.
- For example, look at lengths of runs: increasing or decreasing contiquous subsequences.
- Unfortunately, statistical criteria to be used are quite involved. For details, see Knuth.

### Generating Pseudo-Random Sequences

- Not as easy as you might think.
- Seemingly complex jumbling methods can give rise to bad sequences.
- Linear congruential method is a simple method used by Java:

$$X_0 = arbitrary seed$$
  
 $X_i = (aX_{i-1} + c) \mod m, i > 0$ 

- ullet Usually, m is large power of 2.
- ullet For best results, want  $a\equiv 5 \bmod 8$ , and a, c, m with no common factors.
- ullet This gives generator with a period of m (length of sequence before repetition), and reasonable potency (measures certain dependencies among adjacent  $X_i$ .)
- ullet Also want bits of a to "have no obvious pattern" and pass certain other tests (see Knuth).
- ullet Java uses a=25214903917, c=11,  $m=2^{48}$ , to compute 48-bit pseudo-random numbers but I haven't checked to see how good this is.

### What Can Go Wrong?

- ullet Short periods, many impossible values: E.g., a, c, m even.
- $\bullet$  Obvious patterns. E.g., just using lower 3 bits of  $X_i$  in Java's 48-bit generator, to get integers in range 0 to 7. By properties of modular arithmetic,

$$X_i \mod 8 = (25214903917X_{i-1} + 11 \mod 2^{48}) \mod 8$$
  
=  $(5(X_{i-1} \mod 8) + 3) \mod 8$ 

so we have a period of 8 on this generator; sequences like

$$0, 1, 3, 7, 1, 2, 7, 1, 4, \dots$$

are impossible. This is why Java doesn't give you the raw 48 bits.

- Bad potency leads to bad correlations.
  - E.g. Take c=0, a=65539,  $m=2^{31}$ , and make 3D points:  $(X_i/S, X_{i+1}/S, X_{i+2}/S)$ , where S scales to a unit cube.
  - Points will be arranged in parallel planes with voids between.
  - So, "random points" won't ever get near many points in the cube.

#### Additive Generators

Additive generator:

$$X_n = \begin{cases} \text{arbitary value}, & n < 55 \\ (X_{n-24} + X_{n-55}) \bmod 2^e, & n \ge 55 \end{cases}$$

- Other choices than 24 and 55 possible.
- ullet This one has period of  $2^f(2^{55}-1)$ , for some f< e.
- Simple implementation with circular buffer:

```
i = (i+1) \% 55:
X[i] += X[(i+31) \% 55]; // Why +31 (55-24) instead of -24?
return X[i]; /* modulo 2^{32} */
```

• where X[0 .. 54] is initialized to some "random" initial seed values.

### Hashing and PRNGs

- By hashing a sequence of numbers, can get a sequence of pseudorandom numbers.
- Using a cryptographically secure hash function (basically, one where it is really difficult to find collisions), one can get cryptographic random number generator (one whose sequence is difficult to predict, even knowing many items in it).
- This method, however, is not currently recommended.

### Adjusting Range and Distribution

- $\bullet$  Given raw sequence of numbers,  $X_i$ , from above methods in range (e.g.) O to  $2^{48}$ , how to get uniform random integers in range O to n - 1?
- ullet If  $n=2^k$ , is easy: use top k bits of next  $X_i$  (bottom k bits not as "random")
- $\bullet$  For other n, be careful of slight biases at the ends. For example, if we compute  $X_i/(2^{48}/n)$  using all integer division, and if  $(2^{48}/n)$  doesn't come out even, then you can get n as a result (which you don't want).
- Easy enough to fix with floating point, but can also do with integers; one method (used by Java for type int):

```
/** Random integer in the range 0 .. n-1, n>0. */
int nextInt (int n) {
  long X = next random long (0 \le X < 2^{48});
  if (n is 2^k for some k) return top k bits of X;
  int MAX = largest multiple of n that is < 2^{48};
  while (X_i >= MAX) X = next random long (0 \le X < 2^{48});
  return X_i / (MAX/n);
```

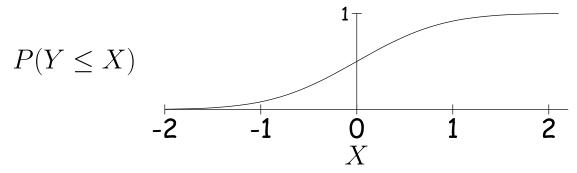
### Arbitrary Bounds

- ullet How to get arbitrary range of integers (L to U)?
- ullet To get random float, x in range  $0 \le x < d$ , compute return d\*nextInt (1<<24) / (1<<24);
- Random double a bit more complicated: need two integers to get enough bits.

```
long bigRand = ((long) nextInt(1 << 26) << 27) + (long) nextInt(1 << 27);
return d * bigRand / (1L << 53);
```

### Generalizing: Other Distributions

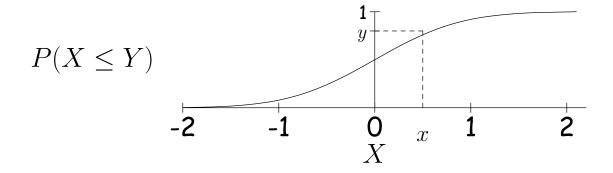
- Suppose we have some desired probability distribution function, and want to get random numbers that are distributed according to that distribution. How can we do this?
- Example: the normal distribution:



ullet Curve is the desired probability distribution  $P(Y \leq X)$  is the probability that random variable Y is  $\leq X$ .

#### Other Distributions

Solution: Choose y uniformly between 0 and 1, and the corresponding xwill be distributed according to P.



#### Java Classes

- Math.random(): random double in [0..1).
- Class java.util.Random: a random number generator with constructors:

Random() generator with "random" seed (based on time). Random(seed) generator with given starting value (reproducible).

Methods

**next(**k**)** k-bit random integer

**nextInt(**n**)** int in range [0..n).

**nextLong()** random 64-bit integer.

nextBoolean(), nextFloat(), nextDouble() Next random values of other primitive types.

nextGaussian() normal distribution with mean 0 and standard deviation 1 ("bell curve").

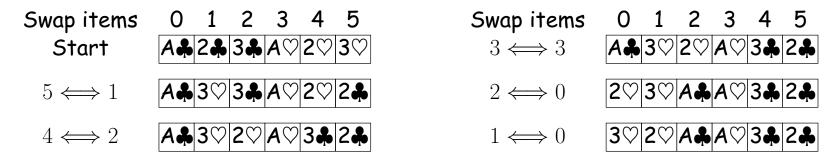
ullet Collections.shuffle(L,R) for list R and Random R permutes Lrandomly (using R).

# Shuffling

- A shuffle is a random permutation of some sequence.
- ullet Obvious dumb technique for sorting N-element list:
  - Generate N random numbers
  - Attach each to one of the list elements
  - Sort the list using random numbers as keys.
- Can do quite a bit better:

```
void shuffle (List L, Random R) {
   for (int i = L.size (); i > 0; i -= 1)
       swap element i-1 of L with element R.nextInt (i) of L;
}
```

#### • Example:



#### Random Selection

ullet Same technique would allow us to select N items from list:

```
/** Permute L and return sublist of K>=0 randomly
 * chosen elements of L, using R as random source. */
List select (List L, int k, Random R) {
  for (int i = L.size (); i+k > L.size (); i -= 1)
    swap element i-1 of L with element
      R.nextInt (i) of L;
  return L.sublist (L.size ()-k, L.size ());
```

ullet Not terribly efficient for selecting random sequence of K distinct integers from [0..N), with  $K \ll N$ .

## Alternative Selection Algorithm (Floyd)

```
/** Random sequence of K distinct integers
* from 0..N-1, 0<=K<=N. */
IntList selectInts(int N, int K, Random R)
  IntList S = new IntList();
 for (int i = N-K; i < N; i += 1) {
    // All values in S are < i
    int s = R.randInt(i+1); // 0 \le s \le i \le N
    if (s == S.get(j) \text{ for some } j)
      // Insert value i (which can't be there
      // yet) after the s (i.e., at a random
      // place other than the front)
      S.add (j+1, i);
    else
      // Insert random value s at front
      S.add(0, s);
 }
 return S;
```

#### Example

```
i s S
5 4 [4]
6 2 [2, 4]
7 5 [5, 2, 4]
8 5 [5, 8, 2, 4]
9 4 [5, 8, 2, 4, 9]
```

selectRandomIntegers (10, 5, R)