Lecture 11: Parser Conflicts, Using Ambiguity, Error Recovery

Last modified: Tue Feb 19 12:59:54 2019

LR(1) Parsing and CUP/Bison

- Bison and CUP build the kind of machine in the last lecture.
- However, for efficiency reasons, they collapse many of the states together, namely those that differ only in lookahead sets, but otherwise have identical sets of items. Result is called an LALR(1) parser (as opposed to LR(1)).
- Causes some additional conflicts, but these are rare.

LR(1) to LALR(1) Example

• The grammar

```
p : expr -|
expr : expr '+' term | term
term : term '*' primary | primary
primary : ID | '(' expr ')'
```

leads to (among others) two different states:

```
primary : '(' expr ')' • / -|, +, *
primary : '(' expr ')' • / +, *, ')'
```

LALR(1) converts these to one state, combining lookaheads:

```
primary : '(' expr ')' • / -|, +, *, ')'
```

without any problems.

LR(1) to LALR(1) Problematic Example

• Example:

```
p: '1' q '0' | '0' q '1' | '1' r '1' | '0' r '0';
q: 'x';
r: 'x';
```

Here, we get two states for reducing 'x':

```
q: 'x' • / '1'
                             q: 'x' • / '0'
r: 'x' • / '0'
                             r: 'x' • / '1'
```

and all is well.

- Almost always, can get away with collapsing these into one state, combining lookaheads.
- But here, Bison would get a conflict:

```
q: 'x' • / '1', '0'
r : 'x' \bullet / '0', '1'
```

Shift/Reduce Conflicts

- If a DFA state contains both [X: $\alpha \bullet a\beta$, b] and [Y: $\gamma \bullet$, a], then we have two choices when the parser gets into that state at the | and the next input symbol is a:
 - Shift into the state containing [X: $\alpha a \bullet \beta$, b], or
 - Reduce with $Y: \gamma \bullet$.
- This is called a shift-reduce conflict.
- Often due to ambiguities in the grammar. Classic example: the dangling else

```
S ::= "if" E "then" S | "if" E "then" S "else" S | ...
```

This grammar gives rise to a DFA state containing

```
[S: "if" E "then" S., "else"] and [S: "if" E "then" S. "else" S, ...]
```

• So if "else" is next, we can shift or reduce.

More Shift/Reduce Conflicts

Consider the ambiguous grammar

We will have states containing

```
[E: E + \bulletE, */+] [E: E + E \bullet, */+]
[E: \bullet E + E, */+] \stackrel{E}{\Longrightarrow} [E: E \bullet + E, */+]
```

- Again we have a shift/reduce conflict on input '*' or '+' (in the item set on the right).
- We probably want to shift on '*' (which is usually supposed to bind more tightly than '+')
- We probably want to reduce on '+' (left-associativity).
- Solution: provide extra information (the precedence of '*' and '+') that allows the parser generator to decide what to do.

Using Precedence in Bison/CUP

- In Bison or Horn, you can declare precedence and associativity of both terminal symbols and rules,
- For terminal symbols (tokens), there are precedence declarations, listed from lowest to highest precedence:

```
Bison CUP

%left '+' '-' precedence left PLUS, SUB;
%left '*' '%' precedence left MULT, MOD;
%right "**" precedence right EXPO;
```

Symbols on each such line have the same precedence.

- For a rule, precedence = that of its last terminal (Can override with %prec if needed, cf. the Bison manual).
- Now, we resolve shift/reduce conflict with a shift if:
 - The next input token has higher precedence than the rule, or
 - The next input token has the same precedence as the rule and the relevant precedence declaration was "right.

and otherwise, we choose to reduce the rule.

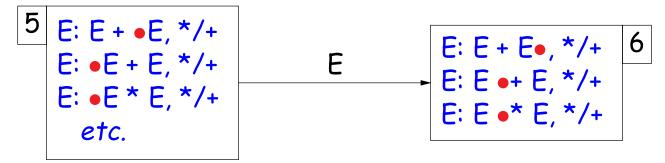
Example of Using Precedence to Solve S/R Conflict (1)

Assuming we've declared

```
%left PLUS
%left MULT
```

the rule E := E + E will have precedence 1 (left-associative) and the rule E ::= E * E will have precedence 2.

 So, when the parser confronts the choice in state 6 w/next token '大'



it will choose to shift because the '*' has higher precedence than the rule E + E.

• On the other hand, with input symbol '+', it will choose to reduce, because the input token then has the same precedence as the rule to be reduced, and is left-associative.

Example of Using Precedence to Solve S/R Conflict (2)

• Back to our dangling else example. We'll have the state

```
10 S: "if" E "then" S • , "else"
   S: "if" E "then" S•"else" S, "else"
     etc.
```

• Can eliminate conflict by declaring the token "else" to have higher precedence than "then" (and thus, than the first rule above).

 HOWEVER: best to limit use of precedence to these standard examples (expressions, dangling elses). If you simply throw them in because you have a conflict you don't understand, you're like to end up with unexpected parse trees or syntax errors.

Reduce/Reduce Conflicts

- The lookahead symbols in LR(1) items are only considered for reductions in items that end in '•'.
- If a DFA state contains both

```
[X: \alpha \bullet, a] and [Y: \beta \bullet, a]
```

then on input 'a' we don't know which production to reduce.

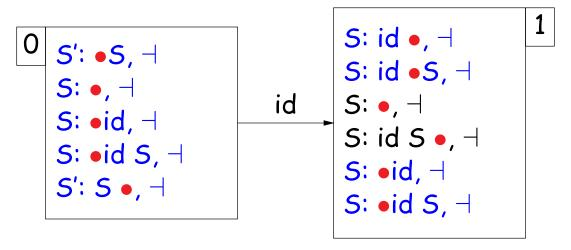
- Such reduce/reduce conflicts are often due to a gross ambiguity in the grammar.
- Example: defining a sequence of identifiers with

There are two parse trees for the string id:

$$S \Rightarrow id$$
 or $S \Rightarrow id S \Rightarrow id$.

Reduce/Reduce Conflicts in DFA

For this example, you'll get states:



- Reduce/reduce conflict on input '⊢'.
- Better rewrite the grammar: $S: \epsilon \mid id S$.

Parsing Errors

- One purpose of the parser is to filter out errors that show up in parsing
- Later stages should not have to deal with possibility of malformed constructs
- Parser must *identify* error so programmer knows what to correct
- Parser should recover so that processing can continue (and other) errors found).
- Parser might even correct error (e.g., PL/C compiler could "correct" some Fortran programs into equivalent PL/1 programs!)

Identifying Errors

- All of the valid parsers we've seen identify syntax errors as soon as possible.
- Valid prefix property: all the input that is shifted or scanned is the beginning of some valid program...
- ... But the rest of the input might not be.
- So in principle, deleting the lookahead (and subsequent symbols) and inserting others will give a valid program.

Automating Recovery

- Unfortunately, best results require using semantic knowledge and hand tuning.
 - E.g., a(i).y = 5 might be turned to a[i].y = 5 if a is statically known to be a list, or a(i).y = 5 if a function.
- Some automatic methods can do an OK job that at least allows parser to catch more than one error.

Bison's and CUP's Technique

- The special terminal symbol error is never actually returned by the lexer.
- Gets inserted by parser in place of erroneous tokens.
- Parsing then proceeds normally.

Example of Bison's Error Rules

Suppose we want to throw away bad statements and carry on

```
stmt : whileStmt
     | ifStmt
     | error NEWLINE
```

Response to Error

Consider erroneous text like

- When parser gets to the y, will detect error.
- Then pops items off parsing stack until it finds a state that allows a shift or reduction on 'error' terminal
- Does reductions, then shifts 'error'.
- Finally, throws away input until it finds a symbol it can shift after 'error', according to the grammar.

Error Response, contd.

So with our example:

```
stmt : whileStmt
     | ifStmt
     l error NEWLINE
```

We see 'y', throw away the 'if x', so as to be back to where a stmt can start.

• Shift 'error' and throw away more symbols to NEWLINE. Then carry on.

Of Course, It's Not Perfect

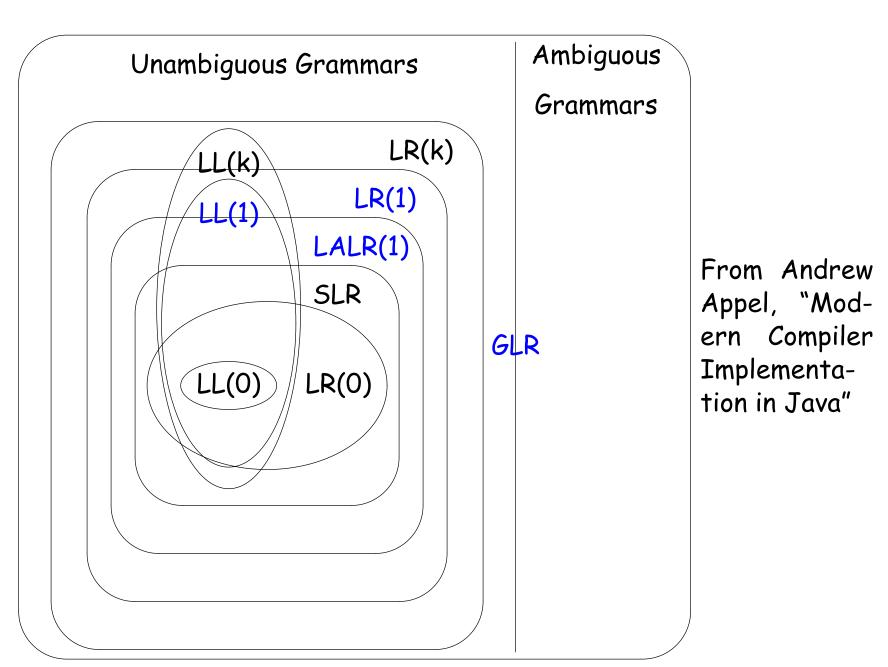
- "Throw away and punt" is sometimes called "panic-mode error recovery"
- Results are often annoying.
- For example, in our example, there could be an INDENT after the NEWLINE, which doesn't fit the grammar and causes another error.
- Bison compensates in this case by not reporting errors that are too close together
- But in general, can get cascade of errors.
- Doing it right takes a lot of work.

Bison Examples

[See lecture15 directory.]

Last modified: Tue Feb 19 12:59:54 2019

A Hierarchy of Grammar Classes



Summary

- Parsing provides a means of tying translation actions to syntax clearly.
- A simple parser: LL(1), recursive descent
- A more powerful parser: LR(1)
- An efficiency hack: LALR(1), as in Bison.
- Earley's algorithm provides a complete algorithm for parsing all contextfree languages.
- We can get the same effect in Bison by other means (the %glr-parser option, for Generalized LR), as seen in one of the examples from lecture #5