Functional Programming

All functions are pure functions

No assignment and no mutable data types (except for re-define)

Name-value bindings are permanent

Advantages of functional programming:

- The value of an expression is independent of the order in which sub-expressions are evaluated
- Sub-expressions can safely be evaluated in parallel or lazily
- Referential transparency: The value of an expression does not change when we substitute one of its subexpression with the value of that subexpression.

But... Can we make basic loops efficient?

Yes!

Iteration Versus Recursion in Python

In Python, recursive calls always create new active frames.

	Time	Space
<pre>def exp(b, n): if n == 0: return 1 return b * exp(b, n-1)</pre>	$\overline{\Theta(n)}$	$\Theta(n)$
<pre>def exp(b, n): total = 1 for _ in range(n): total = total * b return total</pre>	$\Theta(n)$	$\Theta(1)$

Tail Recursion

From the Revised⁷ Report on the Algorithmic Language Scheme:

"Implementations of Scheme are required to be *properly tail-recursive*. This allows the execution of an iterative computation in constant space, even if the iterative computation is described by a syntactically recursive procedure."

def factorial(n, k):
 while n > 0:
 n, k = n-1, k*n
 return k

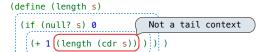
Tail Calls

A procedure call that has not yet returned is *active*. Some procedure calls are *tail calls*. A Scheme interpreter should support an unbounded number of active tail calls.

A tail call is a call expression in a tail context:

- The last expression in a lambda expression
- Sub-expressions 2 & 3 in a tail context ${\bf if}$ expression
- All non-predicate sub-expressions in a tail context cond
- The last sub-expression in a tail context $\ensuremath{\text{and}}$ or $\ensuremath{\text{or}}$
- The last sub-expression in a tail context **begin**

Example: Length of a List



A call expression is not a tail call if more computation is still required in the calling procedure.

Linear recursions can often be re-written to use tail calls.

(define (length-tail s)

(define (length-iter s n)
(if (null? s) n	Recursive call is a tail call
(length-iter (cdr s)	(+ 1 n))))))
<pre>(length-iter s 0)))</pre>	

61A Lecture 30

Wednesday, November 7

Eval with Tail Call Optimization

The return value of the tail call is the return value of the current procedure call.

Therefore, tail calls shouldn't increase the environment size.

In the interpreter, recursive calls to scheme_eval for tail calls must instead be expressed iteratively.

Demo

Logical Special Forms, Revisited

Logical forms may only evaluate some sub-expressions.

- If expression: (if <predicate> <consequent> <alternative>)
- And and or: (and <e₁> ... <e_n>), (or <e₁> ... <e_n>)
- Cond expr'n: (cond (<p1> <e1>) ... (<pn> <en>) (else <e>))

The value of an **if** expression is the value of a sub-expression.

do_if_form

- Evaluate the predicate.
- Choose a sub-expression: <consequent> or <alternative>.

• Evaluate that sub-expression in place of the whole expression. (scheme_eval)

Evaluation of the tail context does not require a recursive call. E.g., replace (if false 1 (+ 2 3)) with (+ 2 3) and repeat.

Example: Reduce

Recursive call is a tail call. Other calls are not; constant space depends on fn.

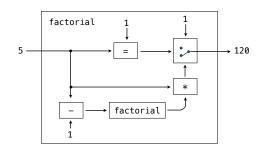
(reduce * '(3 4 5) 2)	120
(reduce (lambda (x y) (cons y x)) '(3 4 5) '(2))	(5 4 3 2)

Example: Map

(if (null? s) r

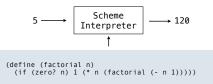
An Analogy: Programs Define Machines

Programs specify the logic of a computational device



Interpreters are General Computing Machine

An interpreter can be parameterized to simulate any machine



Our Scheme interpreter is a universal machine

A bridge between the data objects that are manipulated by our programming language and the programming language itself

Internally, it is just a set of manipulation rules

Interpretation in Python

eval: Evaluates an expression in the current environment and returns the result. Doing so may affect the environment.

exec: Executes a statement in the current environment. Doing
so may affect the environment.

eval('2 + 2')

exec('def square(x): return x * x')

os.system('python <file>'): Directs the operating system to invoke a new instance of the Python interpreter.

Demo
